

SCM5B

SCMVAS Voltage Attenuator System

Description

The SCMVAS (Signal Conditioning Modular Voltage Attenuator System) is an analog signal conditioning system designed to safely monitor and accurately measure voltage potentials up to 495VAC (1400V peak-to-peak). These highlevel voltages are typically found in industrial applications such as induction heaters or electric-motor drive controllers. The system reduces the input signal to a level suitable for interface to data acquisition systems, while at the same time providing various filter characteristics and 1500Vrms isolation (Figure 1).

For each channel of analog input, an attenuator module, SCMVAS-Mnnn, pre-conditions the signal which is then filtered, isolated, and converted to a high-level voltage output using an SCM5B30-07 or SCM5B40-07 module. The SCM5B40-07 module with a 10kHz bandwidth is recommended for common 50/ 60Hz signals low in harmonics where the user is interested in measuring only AC voltage. The SCM5B30-07 module is used for low frequency AC signals below 4Hz. The attenuator and signal conditioning modules have excellent stability over time and do not require recalibration. Overall system accuracy is ±0.06%.

Input signal connections to the SCMVAS-Mnnn attenuator module are made using a pluggable terminal block for ease of system assembly and reconfiguration. For safety purposes, the terminal block has a cover over the screws and there are no other exposed high-voltage points on the SCMVAS-Mnnn series modules, SCM5B30-07 or SCM5B40-07 module, or the mounting backpanel.

The SCMVAS system has two specially designed backpanels for mounting the attenuator and signal conditioning modules. The SCMVAS-PB8 high density, 8- channel backpanel (Figures 2, 3) can be panel mounted or DIN rail mounted and provides the conditioned output signal on screw terminal blocks. Jumpers are provided on each channel to optionally connect or isolate each module's I/O Common from other channel's I/O Common and/or Power Common. The SCMVAS-PB16 (Figures 4, 5) has 16 channels of analog I/O simultaneously available to high-speed data acquisition (ADC) boards through a 26-conductor ribbon cable. Refer to the SCMPB01 Data Sheet in this catalog and Application Note AN502 at www.dataforth.com for recommended ground connections and host system interfaces. Both the SCMVAS-PB8 and SCMVAS-PB16 backpanels can be mounted on the SCMXRK-002 19-inch metal rack.

Features

- Accepts High Voltage Signals up to 495VAC (1400V Peak-to-Peak)
- 5 or 10 Volt Output for A/D Systems
- 1500Vrms Transformer Isolation
- True 3-Way Isolation
- Up to 160dB CMR
- ±0.06% Accuracy
- Panel or DIN Rail Mounting Options
- CSA Certified
- CE Compliant
- ATEX Compliant (all models except SCMVAS-M400, -M500, -M600, -M650)

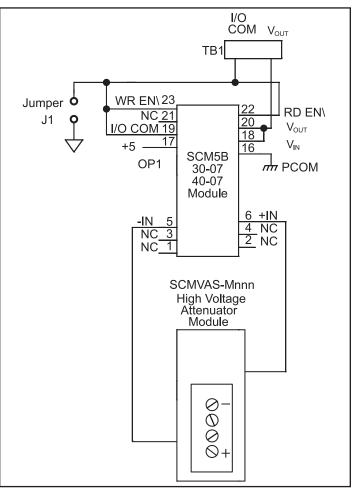


Figure 1: SCMVAS Schematic

SCM5B30/40-07

Isolated Analog Voltage Input Modules

Specifications Typical* at T_A = +25°C and +5VDC power

Module SCM5B30-07 SCM5B40-07				
-1.0V to +1.0V	-1.0V to +1.0V			
±0.5nA	±0.5nA			
50ΜΩ	200ΜΩ			
40kΩ	40kΩ			
40kΩ	40kΩ			
240Vrms max	240Vrms max			
ANSI/IEEE C37.90.1	ANSI/IEEE C37.90.1			
1500Vrms max ANSI/IEEE C37.90.1 160dB 95dB at 50Hz, 90dB at 60Hz	1500Vrms max ANSI/IEEE C37.90.1 100dB 120dB per Decade above 10kHz			
±0.03% Span ±0.005% Span	±0.03%			
±20µV/°C	±20μV/°C			
±20µV/°C	±20μV/°C			
±50ppm/°C	±50ppm/°C			
2μVrms	2µVrms			
200μVrms	2mVp-p			
4Hz	10kHz			
0.2s	35µ s			
$\begin{array}{c} -5 \text{V to } +5 \text{V} \\ (-10 \text{V to } +10 \text{V}, \text{D model versions}) \\ 50 \Omega \\ \text{Continuous Short to Ground} \\ 6.0 \mu \text{S at C}_{\text{load}} = 0 \text{ to } 2000 \text{pF} \\ \pm 8 \text{mA} \end{array}$	$-5V \text{ to } +5V$ $(-10V \text{ to } +10V, \text{D model versions})$ 50Ω Continuous Short to Ground $6.0\mu\text{S at } \text{C}_{\text{load}} = 0 \text{ to } 2000\text{pF}$ $\pm8\text{mA}$			
+0.8V	+0.8V			
+2.4V	+2.4V			
+36V	+36V			
0.5μΑ	0.5µA			
+5VDC ±5%	+5VDC ±5%			
30mA	30mA			
±200µ V/% RTI ⁽²⁾	±200µ V/% RTI ⁽²⁾			
2.28"x 2.26"x 0.60"	2.28"x 2.26"x 0.60"			
(58mm x 57mm x 15mm)	(58mm x 57mm x 15mm)			
-40°C to +85°C	-40°C to +85°C			
-40°C to +85°C	-40°C to +85°C			
0 to 95% Noncondensing	0 to 95% Noncondensing			
ISM, Group 1	ISM, Group 1			
Class A	Class A			
ISM, Group 1	ISM, Group 1			
Performance A ±0.5% Span Error	Performance A ±0.5% Span Error			
	50MΩ 40kΩ 240Vrms max ANSI/IEEE C37.90.1 1500Vrms max ANSI/IEEE C37.90.1 160dB 95dB at 50Hz, 90dB at 60Hz $\pm 0.03\%$ Span $\pm 0.03\%$ Span $\pm 0.005\%$ Span $\pm 20\mu$ V/°C $\pm 0.05\%$ Span 4Hz 0.2s Continuous Short to Ground 6.0µS at C _{load} = 0 to 2000pF $\pm 8mA$ $+0.8V$ $+2.4V$ $+36V$ $0.5µA$ $+5VDC \pm 5\%$ $30mA$ $\pm 200\mu$ V/% RTI ⁽²⁾ $2.28"x 2.26"x 0.60"$ $(58mm x 57mm x 15mm)$			

Ordering Information

SCM5B30-07 V Isolation Module, ±5V Output, 4Hz Bandwidth SCM5B40-07 V Isolation Module, ±5V Output, 10kHz Bandwidth SCM5B30-07D V Isolation Module, ±10V Output, 4Hz Bandwidth SCM5B40-07D V Isolation Module, ±10V Output, 10kHz Bandwidth	Model	Description
	SCM5B40-07 SCM5B30-07D	V Isolation Module, ±5V Output, 10kHz Bandwidth

NOTES: *Contact factory or your local Dataforth sales office for maximum values. (1) Includes linearity, hysteresis and repeatability. (2) RTI = Referenced to input.

SCMVAS-Mnnn

SCM5B

High Voltage Attenuator Modules

Specifications Typical* at T_A = +25°C

Module	SCMVAS-Mnnn
Input Range	±100Vpeak to ±700Vpeak (70VAC to 495VAC)
Input Voltage Maximum	±750Vpeak
Input Resistance	10MΩ
Accuracy	±0.03%
Stability	±50ppm/°C
Output Range	±1V
Output Resistance	<100kΩ
Mechanical Dimensions	1.70"x 1.98"x 0.69"
(h)(w)(d)	(44mm x 51mm x 18mm)
Environmental Operating Temp. Range Storage Temp. Range Relative Humidity HazLoc CSA ATEX	-40°C to +85°C -40°C to +85°C 0 to 95% Noncondensing All models except SCMVAS-M700 All models except SCMVAS-M400, -M500, -M600, -M650, -M700

Ordering Information

Model	Description	Input Range with V Isolation Module
SCMVAS-M100 SCMVAS-M200 SCMVAS-M300 SCMVAS-M400 SCMVAS-M500 SCMVAS-M600 SCMVAS-M650 SCMVAS-M700 SCMVAS-MPT	Attenuator Module Attenuator Module Attenuator Module Attenuator Module Attenuator Module Attenuator Module Attenuator Module Attenuator Module Attenuator Module Attenuator Module	±100V Input (70VAC) ±200V Input (141VAC) ±300V Input (212VAC) ±400V Input (282VAC) ±500V Input (353VAC) ±600V Input (424VAC) ±650V Input (460VAC) ±700V Input (495VAC)

Accessories

Model	Description
SCMVAS-PB8	Backpanel, 8-Channel
SCMVAS-PB8D	Backpanel, 8-Channel, DIN Rail Mount
SCMVAS-PB16	Backpanel, 16-Channel
SCMVAS-PB16D	Backpanel, 16-Channel, DIN Rail Mount

*Contact factory or your local Dataforth sales office for maximum values.

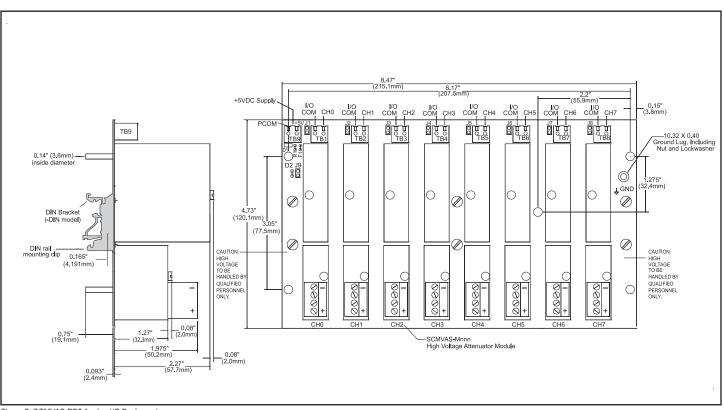


Figure 2: SCMVAS-PB8 Analog I/O Backpanel

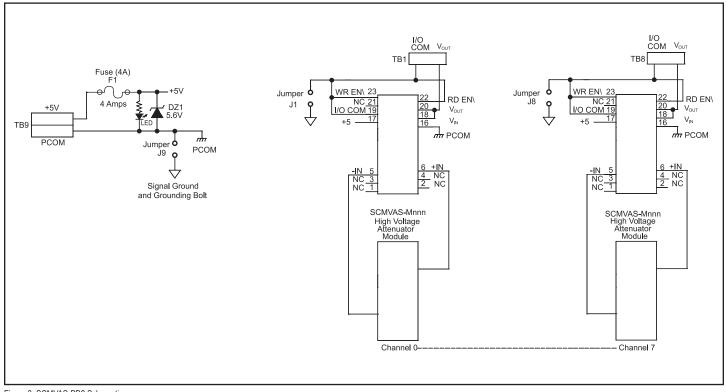


Figure 3: SCMVAS-PB8 Schematic

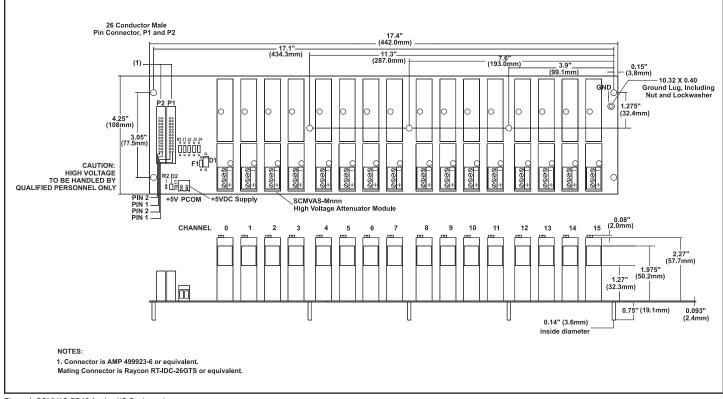


Figure 4: SCMVAS-PB16 Analog I/O Backpanel

DATAFORTH®

SCM5B

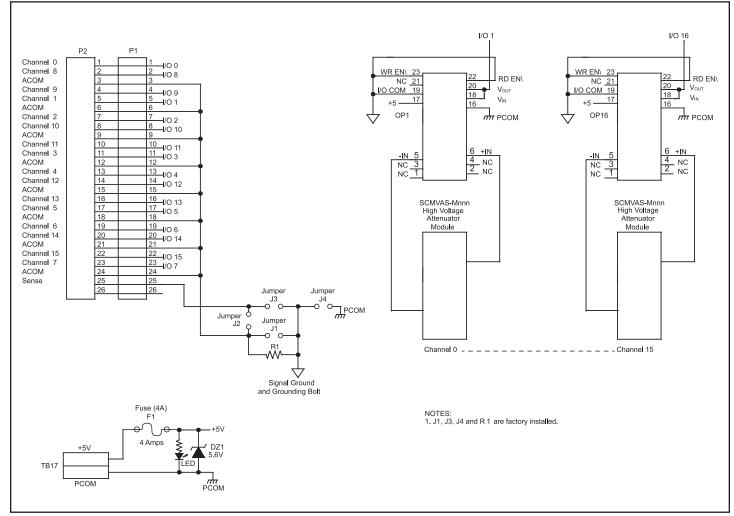


Figure 5: SCMVAS-PB16 Schematic